ML300

The ML300 is a flanged mounted pool lift that is ideal for a wide range of pool applications.

- Third party tested & verified ADA compliant
- Integrated armrests
- State of California compliant
- 300 lb/136kg lifting capacity
- Retrofit anchor jig is standard
- Flange mounted with 4 anchor bolts
- LiftOperator[®] Intelligent Controller
- Powder-coated stainless steel and aluminum construction

	Description	Shipping – (Class 85)			
Model No.	Pool Lift with Armrests	Weight	Length	Width	Height
575-3000	ML300	200 lbs 90kg	50" 127cm	28" 71cm	27" 69cm
575-3000N	ML300, no anchor				

Note:

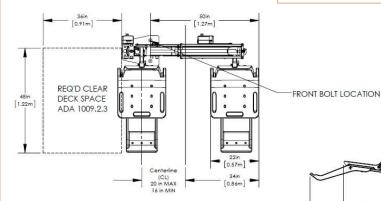
• Includes battery, charger, battery console cover, water-resistant hand control, footrest, seat belt assembly, armrests and retrofit anchor jig.

Parts & Accessories

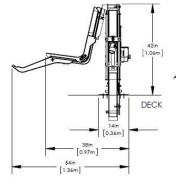
- 1001495 Battery
- 300-6900 ML300 Anchor Kit for existing deck
- 500-5200T Cover
- 300-6700A Anchors, set of 4
- 300-6800A Anchor Bolts, set of 4
- 900-1000 Seat Belt
- 970-5000T Seat Saver Cover
- 900-6000 Stability Strap
- 170-3000A Armrest Replacement (pair)

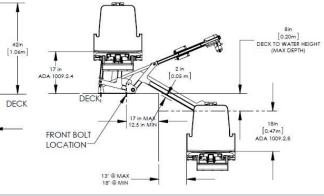
New Construction Guidelines

Scenario	Pool Lift	Anchor Jig
Order pool lift and new construction jig at same time	575-3000	500-5000 (no anchors)
Order new construction jig ahead of pool lift	575-3000N	500-5000A (comes with anchors)



R Smith.





S.R.Smith, LLC P.O. Box 400, Canby, OR 97013 P 503.266.2231 TF 800.824.4387 srsmith.com © 2018 S.R.Smith. All rights reserved.

ADA COMPLIANT

TESTED

Lift Color



Due to printing technology actual color may differ.



New Construction Jig with Anchors 500-5000A